



Corporate Presentation 9M20 **Results**

PT Telkom Indonesia (Persero) Tbk November 2020





This document may contain forward-looking statements within the meaning of safeharbor. Actual results could differ materially from projections, estimations or expectations. These may involve risks and uncertainties, and may cause actual results and development to differ substantially from those expressed or implied in the statements. The company does not guarantee that any action, which may have been taken in reliance of this document will bring specific results as expected.



9M20 Results

Telkom in Brief

9M20 Financial and Operational Results



Board of Directors



the world in your hand



Share Ownership







9M20 Results

Telkom in Brief

9M20 Financial and Operational Results



9M20 Performance Highlights



the world in your hand

Telkom recorded **Rp99.9 trillion in Revenue**, with IndiHome continued its strong momentum, Mobile data grew healthily, Enterprise showed improvement and Wholesale remained resilient

IndiHome grew by 17.1% YoY to Rp16.1 trillion, driven by new subscribers and addons.

Consolidated EBITDA margin was sturdy at **53.6%** as a result of successful cost leadership. Net Income margin **improved to 16.7%** compared to 16.0% in the same period last year.

Our Tower business and Data Center & Cloud revealed strong growth Tower Businesses grew by 75% YoY while Data Center & Cloud rose by 38% YoY.

Mobile subscribers reached **170.1 million** by the end of September 2020 from around 160.1 million in the previous quarter. Telkomsel deployed around **20.4 thousand 4G BTSs** in 9M20

IndiHome and Mobile Digital Services as the Growth Driver

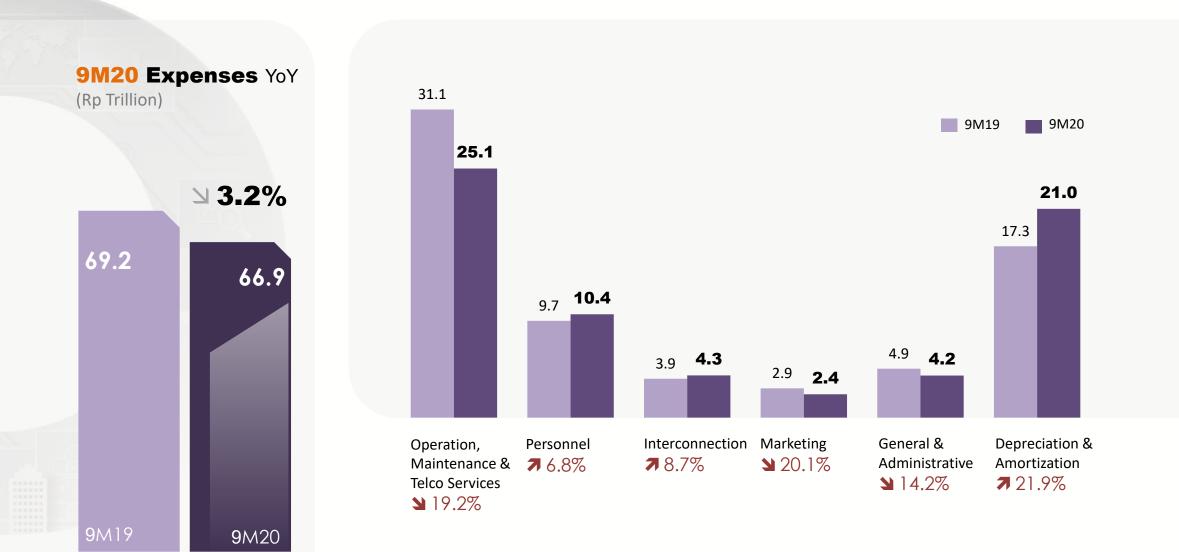




Expenses are Manageable



the world in your hand

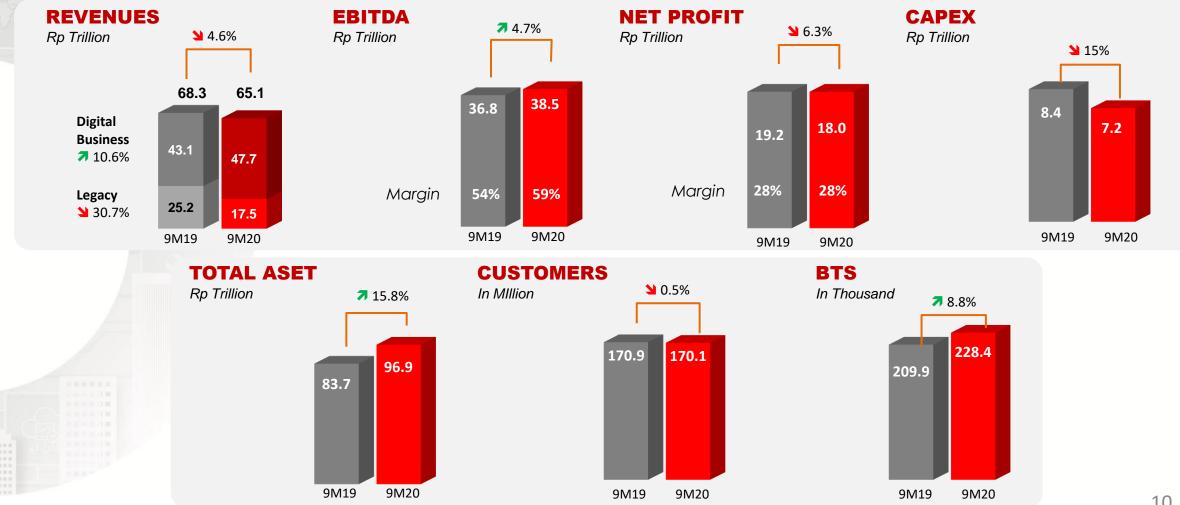


Telkomsel Performance

Challenging market dynamics with on-going transition of Legacy & continuing competitive environment TSEL to maintain healthy profitability with EBITDA & Net Income Margin at 59.1% & 27.7%.

the world in your hand

YEAR ON YEAR



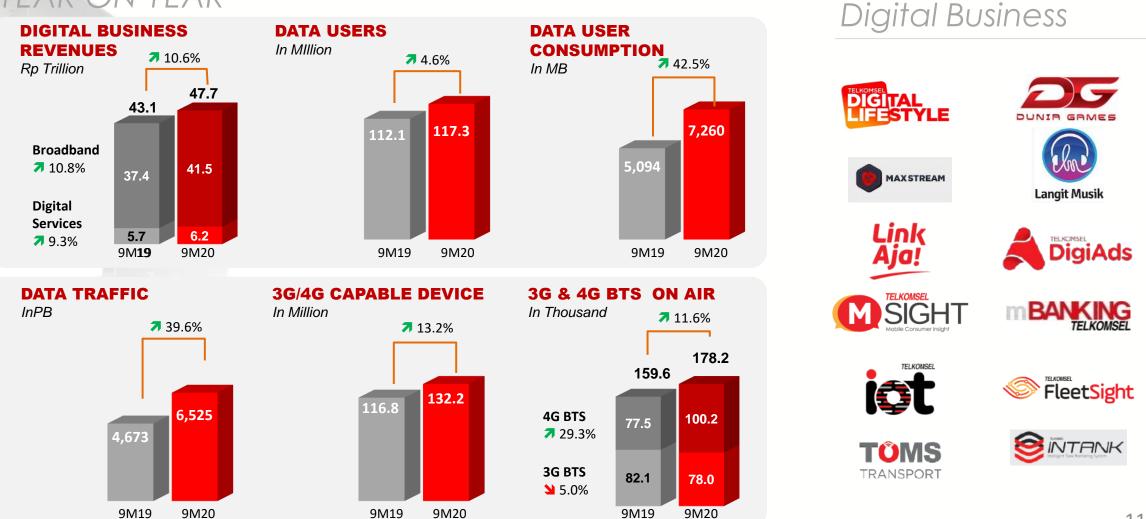


Telkomsel Performance

Continue to Focus on Digital Business : Engine of growth and accounted for 73% of Total Revenues



YEAR ON YEAR



Fixed Broadband



IndiHome Revenue (Rp) **16.1** tn 7 17.1% YoY

IndiHôme

- IndiHome revenue contribution increased to 16% from 13%
- Net additional subscribers 9M20 752K
- Total IndiHome subscribers 9M20 7.76 Mio (+19.1%)
 - Dual Play 57% of total subs
 - Triple Play 43% of total subs
- ARPU 9M20 Rp253K
- Revenue from add-ons grew by 38.2% and contributed to 15.7% of IndiHome revenue.



Enterprise Business



the world in your hand

Enterprise Business Revenue (Rp)



Focus on improving the fundamentals, by reducing low margin businesses and prioritizing business lines with higher profitability along with various efforts to get better quality revenues.

Increased Healthily

On the right track to improve performance

amidst Covid-19 pandemic, recorded better trend on quarterly basis

Our Focus

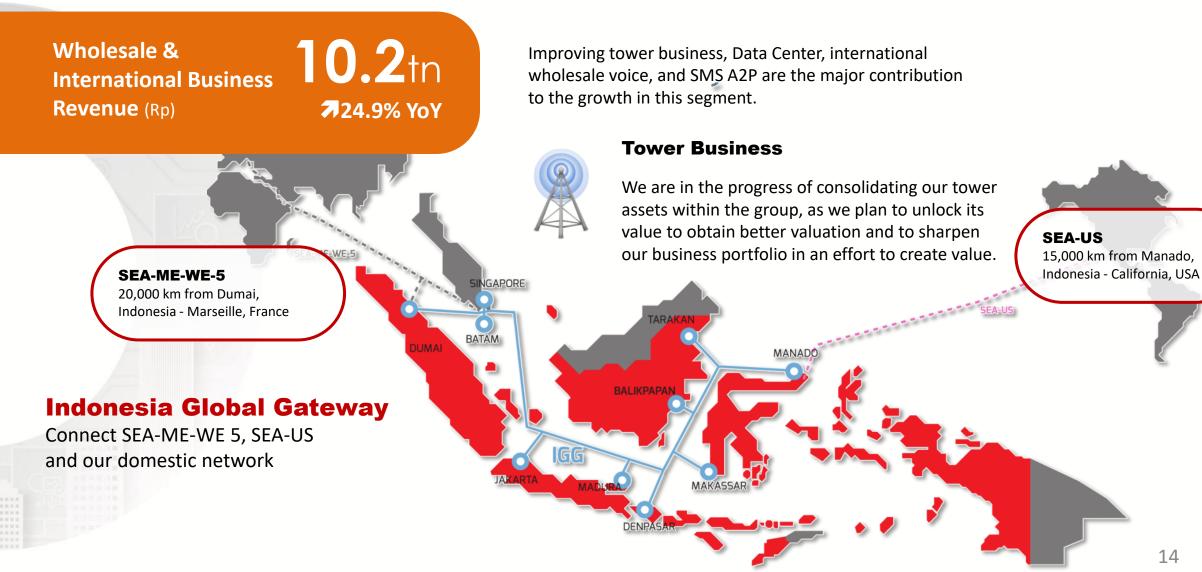
Data Center as the demand is growing in line with the rising trend of digital business players.



Wholesale & International Business



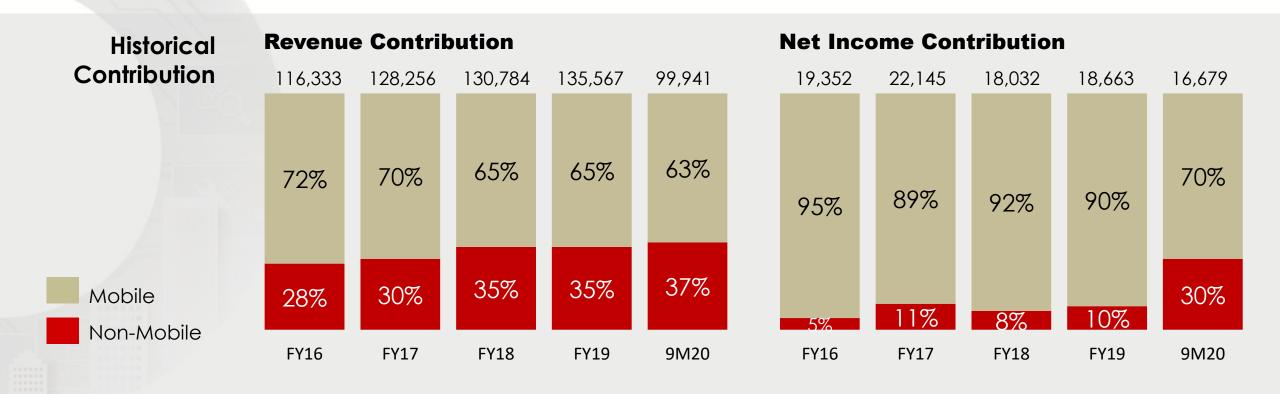
the world in your hand



Revenue and Net Income Contribution

Mobile and Non Mobile

The healthy fixed line business with diversified segments helped us going through the very competitive mobile business and the pandemic situation.



Telkom Control of the world in your hand





Thank You

PT Telkom Indonesia (Persero) Tbk November 2020